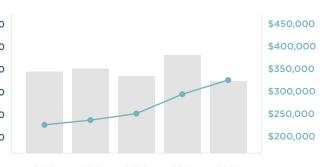
MSA MARKET ANALYSIS • roanoke, va

ROANOKE COUNTY

	2021	2022	TREND		2021	2022
Total Sales	862	712	•	Total Sales	202	177
Days on Market	37	23	•	Days on Market	39	23
Avg. Sales Price	\$282,307	\$327,799		Avg. Sales Price	\$249,177	\$275,996
Total Volume	\$243,348,749	\$233,393,289	•	Total Volume	\$50,333,794	\$48,851,302

BOTETOURT COUNTY

ays on Market 48 29 v Days on Market 47 39		2021	2022	TREND		2021	2022
	otal Sales	236	198	•	Total Sales	260	269
vg. Sales Price \$326,354 \$345,655 Avg. Sales Price \$256,479 \$283,098	ays on Market	48	29	•	Days on Market	47	39
	g. Sales Price	\$326,354	\$345,655		Avg. Sales Price	\$256,479	\$283,098



FOR SALE

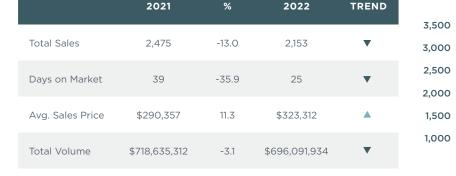
2,603

NEW LISTINGS

At the end of the first half of

2022 there were 2,603 new

listings compared to 3,442 in



SOLD

\$262,000

MEDIAN SALES PRICE

The median sales price in the first half of 2022 was \$262,000

compared to \$235,000 in the

first half of 2021.

ROANOKE CITY

		TOTAL	SALES	AVI	ERAGE S	ALES PR	ICE
850							\$400,000
800							\$350,000
750							\$300,000
700							\$250,000
650					-		\$200,000
600		•					\$150,000
	2	2018	2019	2020	2021	2022	

	2021	%	2022	TREND
Total Sales	730	-13.0	635	•
Days on Market	28	-39.5	17	•
Avg. Sales Price	\$214,675	9.8	\$235,768	
Total Volume	\$156,712,980	-4.5	\$149,712,867	•

BEDFORD COUNTY

	2021	2022	TREND		2021	2022
Total Sales	206	203	•	Total Sales	263	238
Days on Market	32	35		Days on Market	56	35
Avg. Sales Price	\$255,818	\$297,412		Avg. Sales Price	\$644,770	\$737,357
Total Volume	\$52,698,706	\$60,374,711		Total Volume	\$169,574,515	\$175,491,082

*The Roanoke MSA includes the Cities of Roanoke and Salem, and Roanoke, Botetourt, Franklin, and Craig Counties. Data as of 7/5/22.

Ś

2,153

TOTAL SALES

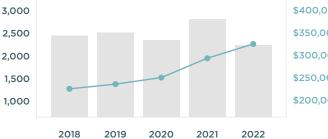
There were 2,153 total sales in the

first half of 2022 compared to

2,475 in the first half of 2021.

the first half of 2021.

TOTAL SALES --- AVERAGE SALES PRICE



SALEM CITY

FRANKLIN COUNTY

SMITH MOUNTAIN LAKE

For more information and market analysis, visit nestrealty.com/roanoke/reports

MARKET PERFORMANCE AT A GLANCE

ROANOKE, VA

into 2022. We do think the market will slow down some, but that's

ROANOKE COUNTY

\$327,799	712	852
AVG. SALES	TOTAL	NEW
PRICE	SALES	LISTINGS

CITY OF ROANOKE

\$235,768	635	769
AVG. SALES	TOTAL	NEW
PRICE	SALES	LISTINGS